Pet Depot recommends the following products for good health and proper care.

Basic needs for most birds

Large enough to fully extend Cage & exercise their wings A good variety of seeds or Food pellets For better nutrition & health **Vitamins** Cuttlebone Provides calcium & conditions the beak Added nutrition & variety Treat Foods **Spray Millet** Good natural seed source **Egg Biscuit** Added nutrition Bedding Sanitary & easy cleaning **Conditioning perch** For well groomed beak & nails For entertainment & fun Toys Bird wash/spray For clean & shiny feathers **Bird Bath** Allows bird to bathe as desired **Bird Protector** Kills mites For treats & gravel **Extra Cups Seed Guard** Less mess & helps keep seed in cage

Health Information

For general information

Birds are naturally healthy and disease resistant. The most common health problems are colds and bronchial infections. Sneezing, coughing, watery eyes, runny nose, etc. are symptoms of these illnesses. Avoid drafts and rapid changes in temperature.

Other signs of illness:

Books


- Loss of appetite— not eating
- Diarrhea
- Ruffled Feathers
- Inactivity excessive sleeping

Feeding

Feeding birds a variety of foods is essential for good health. We recommend feeding basic staple seeds or pellets, treat foods, fresh fruits, and vegetables.

Pet Bird

Basic Care & Guarantee





www.PetDepotonline.com

Our Mission is to promote a compassionate and caring environment for animals and our employees. Our current staff are dedicated pet lovers and join us in fulfilling our mission of caring for happy, healthy pets.

Like us on www.facebook.com/PetDepot

Grooming

Feathers

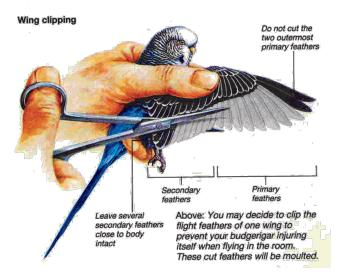
Clean, healthy, fully developed plumage is essential to the well being of your pet bird. Preening is work a bird does on it's feather to maintain their cleanliness, beauty and function. Birds have two to three thousand feathers. Each feather must be cleaned of dust and dirt, untangled, fluffed, lubricated and properly placed in position every day.

Wing Trimming

Properly done, a wing trim should prevent full flight. Wing trimming will prevent a bird from flying away, avoid injuries commonly associated with flying, and makes training easier. The preferred technique is to trim both wings. By trimming the flight feathers of both wings instead of just one, a bird can still have a safe, controlled glide to the floor. Flight feathers are the first 10-12 feathers on the wing. When only one wing is trimmed , balance, is poor, directional ability is lost and dangerous 'crash landings' can occur.

Wing trimming must be done a regular basis. It is recommended that the wings be checked regularly. If you are going to trim the bird's wings, be carful not to cut the blood feathers. These are new feathers that maintain a large blood supply. Have a veterinarian or a qualified person help you trim your birds wings until you are comfortable doing it on your own.

Illustration



Bath

Bathing is an excellent way to encourage preening. Bathe two or three times weekly. There are many ways to bathe birds. Every bird will have its own preference when it comes to bathing. A bird bath usually encourages bathing. Birds that resist bathing can be misted with a bird spray bottle.

Molting

Molting is a term given to the shedding or loss of old feathers.

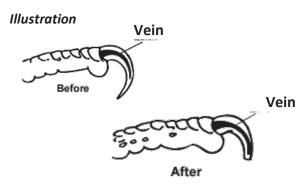
New feathers grow in during the molting process. Growing new feathers requires considerable energy. A good diet is very important.

Life Chart

Finch	
Life Span	5 years
Age of Maturity	
Canary	
Life Span	5-15 years
Age of Maturity	
Parakeet	
Life Span	8-15 vears
Age of Maturity	
Cockatiel	
Life Span	15-25 years
Age of Maturity	
Lovebirds	
Life Span	10-15 years
Age of Maturity	
Conure	12
Life Span	10-35 years
Age of Maturity	
African Grey	1-3 years
Life Span	10± vears
Age of Maturity	
Age of Maturity Macaw	3 years
	25 50
Life Span	•
Age of Maturity	2-5 years
Cockatoo	20:
Life Span	
Age of Maturity	2+ years

Nail Trimming

A normal nail will curve down and form a right angle to the end of the toe. When trimming nails, be careful not to cut the vein. It can be seen, in light colored nails, as a pink coloration inside the claw. Have styptic powder on hand to stop bleeding. One person should do the trimming while another restrains the bird. Cut small amounts at a time until the proper length is achieved. Stop at first signs of bleeding.



Pet Bird Guarantee

Thank you for shopping at Pet Depot. If you have any questions or concerns, please feel free to call us, or better yet stop in and let us know how your new pet is doing! We want you and your new pet to be happy. We guarantee our pet birds to be healthy for 7 days at 100% replacement value. Pet Depot is not able to assume responsibility for veterinary bills. Should a problem occur, please contact us immediately. We may ask you to bring in your receipt and your pet bird.

Thank you, The Staff at



